

Administration Solutions for Education

Denbigh Administration

Student Medical Details

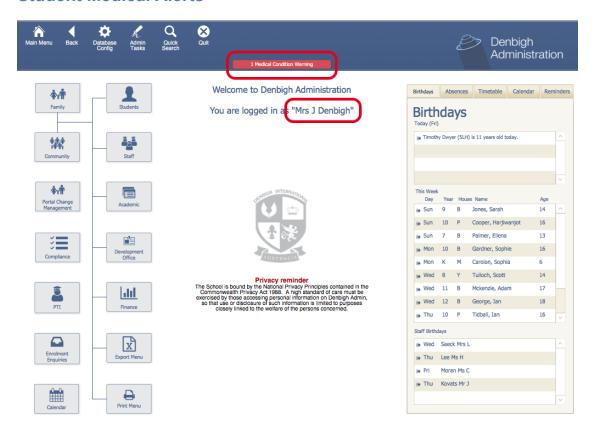
Table of Contents

| Student Medical Alerts | 3 |
|--|---|
| Medical Alert Display in Classes | |
| Medical Information - Student Details | |
| Printing Medical Alerts - Students Contact Details | |
| Printing Medical Alerts Students Contact Details | |
| Printing Medical Alerts Students Contact Details | |
| Printing Medical Alerts Students Contact Details | |
| Printing Class Lists with Medical details | |
| Printed Class List with Medical Alerts | |
| Student Medical Details - Data stored | |



Please note whenever copying any text from another program like Word, always use Paste without formatting Command (apple) option V, or Control Shift V on Windows. This prevents any unknown characters being copied into Denbigh Administration.

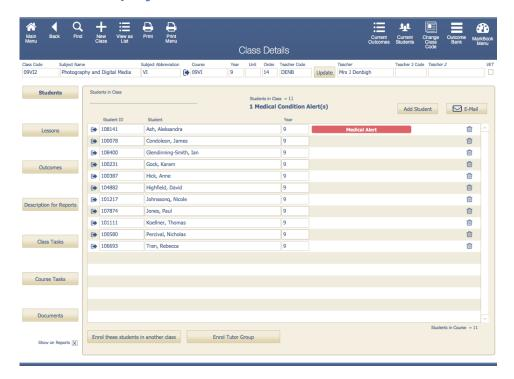
Student Medical Alerts



When staff log into Denbigh Administration if any of their Student's medical details changed, updated or added there will be a message at the top of the screen for the currently logged in Teacher. Click on the Medical Condition Warning to see class with the student.

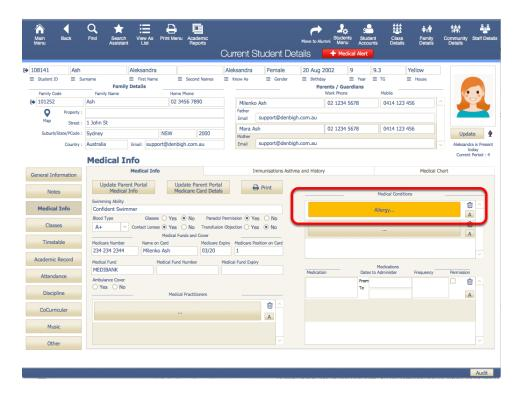


Medical Alert Display in Classes



Displays the class of the student. Click on the Medical Alert to view the Medical information for that student.

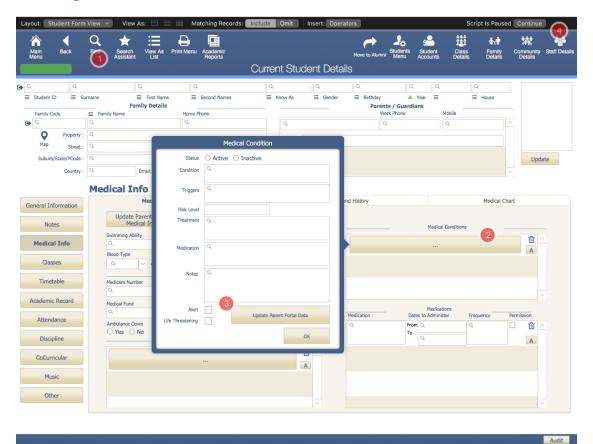
Medical Information - Student Details.





Medical conditions fields displaying the Medical alert details. The default display is Medical Alert, but this can be changed in the database configuration. (See DB Administrator).

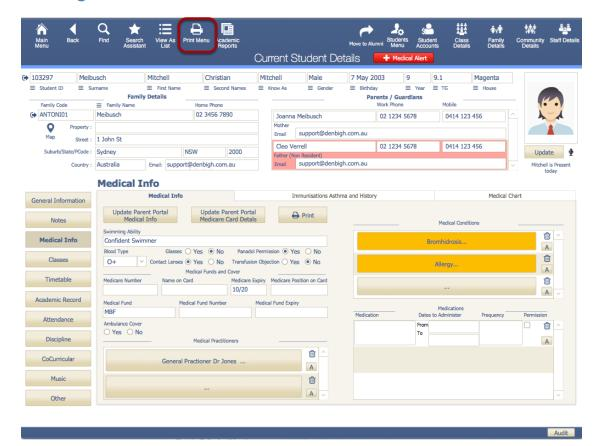
Printing Medical Alerts - Students Contact Details



Firstly find all the students with a Medical Alert. Click "Find Student" button, check the medical alert box in the Medical Info tab, click Continue.



Printing Medical Alerts Students Contact Details



Go to the print menu.

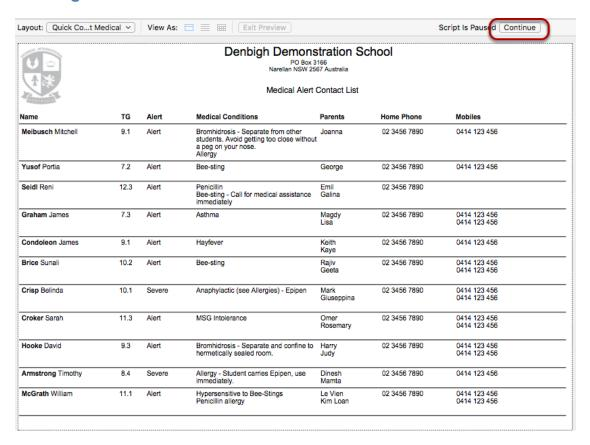
Printing Medical Alerts Students Contact Details





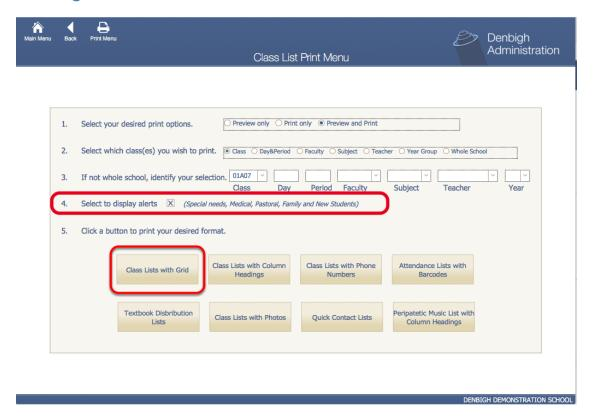
Click the Quick Contact Medical List.

Printing Medical Alerts Students Contact Details



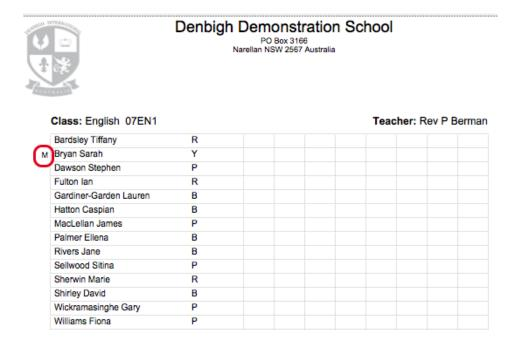
Click "Continue" to Print or to Cancel.

Printing Class Lists with Medical details



MainMenu – Print Menu – Class Lists - Select to display the alerts. Print Class list with Grid.

Printed Class List with Medical Alerts

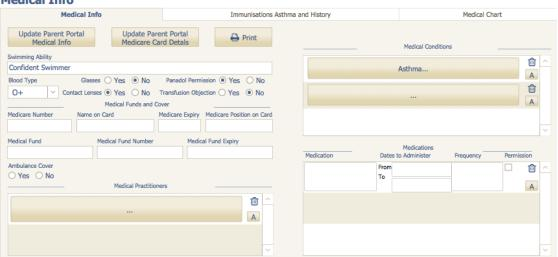


The "M" beside the student name means they have a medical alert.



Student Medical Details - Data stored

Medical Info



Swimming Ability

Blood Type

Glasses

Panadol Permission

Contact Lenses

Transfusion Objection

Medicare details

Medical Funds and Cover

Ambulance Cover

Medical Practitioners

Medical Conditions

Medications

Immunisations

Medical History

Asthma Sufferer

Asthma in the past 2 years

Oral Cortisone in the past 12 months

Asthma Current Reliever

Asthma Current Preventer

Asthma Other Medications

Medical Chart (sick bay entries)

